INDUCTORS

⇔TDK

Inductors for power circuits Wound metal VLS-HBX-1 series



FEATURES

O Magnetic shield type wound inductor for power circuits using a metallic magnetic material.

O High magnetic shield construction and compatible with high-density mounting.

O Larger current was achieved by the metallic magnetic material.

VLS201610HBX-1 type

APPLICATION

Smart phones, tablet terminals, HDDs, SSDs, DVCs, DSCs, mobile display panels, portable game devices, compact power supply modules, other

O Application guides: Smart phones/tablets

PART NUMBER CONSTRUCTION

VLS	201610	HB	X	- R24	M	- 1
Series name	L×W×H dimensions 2.0×1.6×1.0 mm	Internal code 1	Internal code 2	Inductance (μH)	Inductance tolerance	Marking

CHARACTERISTICS SPECIFICATION TABLE

L		L measuring frequency	DC resista	ance	Rated current*			Part No.	
					Isat	Itemp	Isat	Itemp	
(µH)	Tolerance	(MHz)	(Ω)max.	(Ω)typ.	(A)max.	(A)max.	(A)typ.	(A)typ.	
0.24	±20%	1	0.030	0.023	4.81	3.74	5.15	4.40	VLS201610HBX-R24M-1
0.33	±20%	1	0.039	0.031	4.42	2.85	4.79	3.35	VLS201610HBX-R33M-1
0.47	±20%	1	0.041	0.034	3.50	2.81	4.00	3.30	VLS201610HBX-R47M-1
0.68	±20%	1	0.053	0.044	3.10	2.47	3.53	2.90	VLS201610HBX-R68M-1
1.0	±20%	1	0.072	0.060	2.50	2.13	2.90	2.50	VLS201610HBX-1R0M-1
1.5	±20%	1	0.116	0.097	2.00	1.63	2.20	1.92	VLS201610HBX-1R5M-1
2.2	±20%	1	0.170	0.142	1.70	1.45	1.90	1.70	VLS201610HBX-2R2M-1
3.3	±20%	1	0.252	0.210	1.20	1.02	1.35	1.20	VLS201610HBX-3R3M-1
4.7	±20%	1	0.370	0.308	1.10	0.81	1.20	0.95	VLS201610HBX-4R7M-1
6.8	±20%	1	0.558	0.465	0.88	0.70	0.98	0.82	VLS201610HBX-6R8M-1
10	±20%	1	0.768	0.640	0.65	0.61	0.75	0.72	VLS201610HBX-100M-1

* Rated current: smaller value of either lsat or Itemp.

Isat: When based on the inductance change rate (30% below the initial L value)

Itemp: When based on the temperature increase (temperature increase of 40°C by self heating)

Measurement equipment

Measurement item	Product No.	Manufacturer
L	4194A	Keysight Technologies
DC resistance	VP-2941A	Panasonic
Rated current Isat	4285A+42841A+42842C	Keysight Technologies

* Equivalent measurement equipment may be used.

TEMPERATURE RANGE, INDIVIDUAL WEIGHT

Operating temperature range*	Storage temperature range**	Individual weight			
–40 to 105 °C	–40 to 105 °C	16 mg			
* Operating temperature range includes self-temperature rise					

** The storage temperature range is for after the assembly.

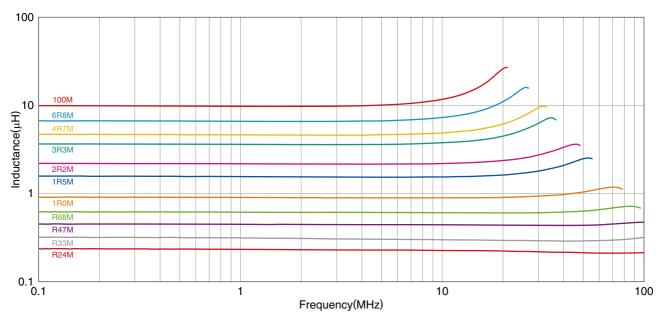


A Please be sure to request delivery specifications that provide further details on the features and specifications of the products for proper and safe use. (1/4) Please note that the contents may change without any prior notice due to reasons such as upgrading.

20180709

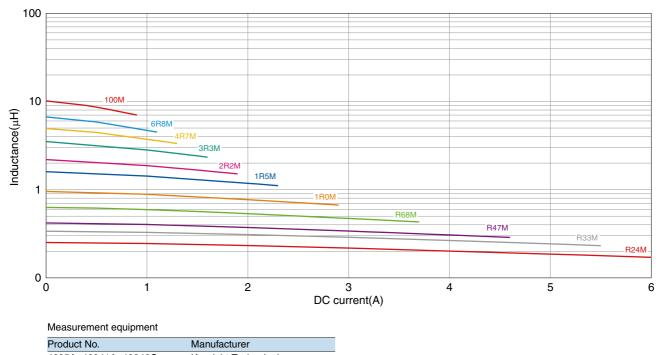
VLS201610HBX-1 type

L FREQUENCY CHARACTERISTICS



Measurement equipment		
Product No.	Manufacturer	
4294A	Keysight Technologies	
* Equivalent measurement equipment may be used		

■ INDUCTANCE VS. DC BIAS CHARACTERISTICS



4285A+42841A+42842C Keysight Technologies

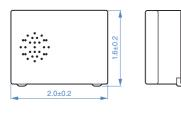
* Equivalent measurement equipment may be used.

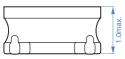
A Please be sure to request delivery specifications that provide further details on the features and specifications of the products for proper and safe use. (2/4) Please note that the contents may change without any prior notice due to reasons such as upgrading.

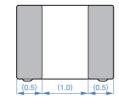
INDUCTORS

VLS201610HBX-1 type

SHAPE & DIMENSIONS



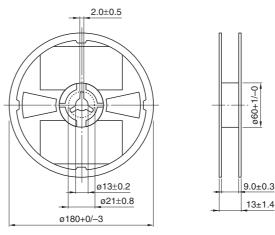




Dimensions in mm

PACKAGING STYLE

REEL DIMENSIONS

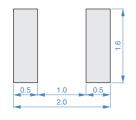


Dimensions in mm

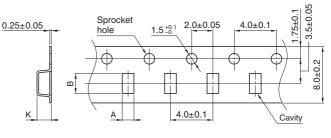
TAPE DIMENSIONS



RECOMMENDED REFLOW PROFILE



Dimensions in mm

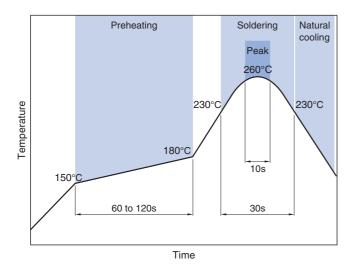


Dimensions in mm

Туре	А	В	K
VLS201610HBX-1	1.9±0.1	2.3±0.1	1.10±0.05

PACKAGE QUANTITY

Package quantity	2000pcs/reel
------------------	--------------



A Please be sure to request delivery specifications that provide further details on the features and specifications of the products for proper and safe use. Please note that the contents may change without any prior notice due to reasons such as upgrading. (3/4)

20180709

REMINDERS FOR USING THESE PRODUCTS

Before using these products, be sure to request the delivery specifications.

SAFETY REMINDERS

Please pay sufficient attention to the warnings for safe designing when using this products.

The storage period is less than 12 months. Be sure to follow the storage conditions (temperature: 5 to 40°C, humidity: 10 to 75% RH o less). If the storage period elapses, the soldering of the terminal electrodes may deteriorate.				
If the storage period elapses, the soldering of the terminal electrodes may deteriorate.				
O Do not use or store in locations where there are conditions such as	gas corrosion (sait, acid, aikali, etc.).			
Before soldering, be sure to preheat components. The preheating temperature should be set so that the temperature difference between the solder temperature and chip temperature does not exceed 150°C.				
\supset Soldering corrections after mounting should be within the range of the conditions determined in the specifications. If overheated, a short circuit, performance deterioration, or lifespan shortening may occur.				
When embedding a printed circuit board where a chip is mounted to a set, be sure that residual stress is not given to the chip due to the overall distortion of the printed circuit board and partial distortion such as at screw tightening portions.				
Self heating (temperature increase) occurs when the power is turned ON, so the tolerance should be sufficient for the set therma design.				
 Carefully lay out the coil for the circuit board design of the non-mag A malfunction may occur due to magnetic interference. 	netic shield type.			
○ Use a wrist band to discharge static electricity in your body through	the grounding wire.			
\bigcirc Do not expose the products to magnets or magnetic fields.				
\bigcirc Do not use for a purpose outside of the contents regulated in the definition of the content of	elivery specifications.			
 The products listed on this catalog are intended for use in general ment, home appliances, amusement equipment, computer equipment, industrial robots) under a normal operation and use condition. The products are not designed or warranted to meet the requirement ity require a more stringent level of safety or reliability, or whose fail person or property. If you intend to use the products in the applications listed below or set forth in the each catalog, please contact us. 	nent, personal equipment, office equipment, measurement equip- n. hts of the applications listed below, whose performance and/or qual- lure, malfunction or trouble could cause serious damage to society,			
 (1) Aerospace/aviation equipment (2) Transportation equipment (cars, electric trains, ships, etc.) (3) Medical equipment (4) Power-generation control equipment (5) Atomic energy-related equipment (6) Seabed equipment (7) Transportation control equipment When designing your equipment even for general-purpose application tection circuit/device or providing backup circuits in your equipment. 	 (8) Public information-processing equipment (9) Military equipment (10) Electric heating apparatus, burning equipment (11) Disaster prevention/crime prevention equipment (12) Safety equipment (13) Other applications that are not considered general-purpose applications applications 			

A Please be sure to request delivery specifications that provide further details on the features and specifications of the products for proper and safe use. (4/4) Please note that the contents may change without any prior notice due to reasons such as upgrading.