

APPROVAL SHEET

RFBLN 1005(0402) Series – RoHS Compliance

MULTILAYER CERAMIC BALUN TRANSFORMER

Halogens Free Product

800 MHz Band RF Application

P/N: RFBLN1005040Y2T

*Contents in this sheet are subject to change without prior notice.



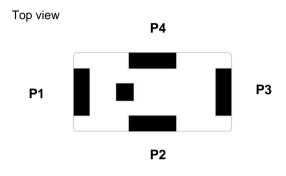
FEATURES

- 1. Miniature footprint: 1.0 X 0.5X 0.4 mm³
- 2. Low Insertion Loss
- 3. Low in-band amplitude and phase imbalance enhances system performance
- 4. LTCC process

APPLICATIONS

1. For NB-IoT application

CONSTRUCTION



PIN	Connection			
1	Balanced port			
2	Unbalanced port			
3	Balanced port			
4	GND			

DIMENSIONS

Figure		Symbol	Dimension (mm)
D	L	1.00 ± 0.10	
		W	0.50 ± 0.10
Bottom view		Т	0.50 max.
	А	0.35 ± 0.10	
Top view [▶]		В	0.30 ± 0.10
Side view	С	0.15 ± 0.10	
		D	0.15 ± 0.10
		E	0.30 ± 0.10



ELECTRICAL CHARACTERISTICS

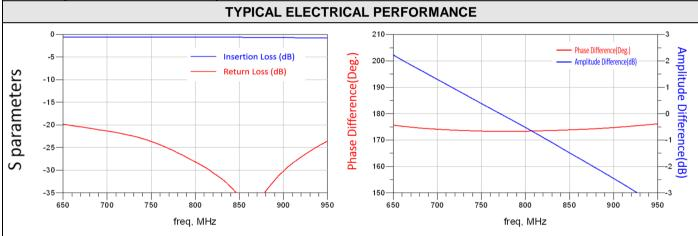
RFBLN1005040Y2T	Specification		
Frequency Range	758~821 MHz		
Inscrition I are	0.8 dB max. at +25℃		
Insertion Loss	1.0 dB max. at -40~ +85°ℂ		
Phase Difference	180° ± 12°		
Amplitude Difference	2.0 dB max.		
VSWR 1.43 max.			
Unbalanced Impedance	50Ω		
Balanced Impedance	100Ω		
Moisture sensitivity levels	LEVEL 1 (Refer to : IPC/JEDEC J-STD-020)		

Operating & Storage Condition (Component)

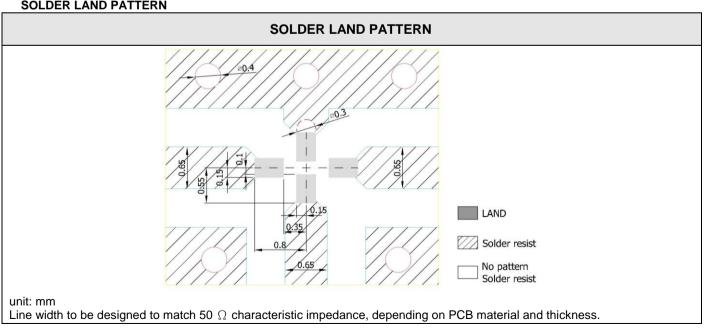
Operation Temperature Range: -40 ~ +85 °C Storage Temperature Range: -40 ~ +85 °C

Storage Condition before Soldering (Included packaging material)

Storage Temperature Range: +5 ~ +40 ℃ Humidity: 30 to 70% relative humidity



SOLDER LAND PATTERN





RELIABILITY TEST

Test item	Test condition / Test method	Specification
Solderability	*Solder bath temperature: 235 ± 5°C	At least 95% of a surface of each terminal
JIS C 0050-4.6	*Immersion time : 2 ± 0.5 sec	electrode must be covered by fresh solder.
JESD22-B102D	Solder : Sn3Ag0.5Cu for lead-free	
Leaching	*Solder bath temperature : 260 ± 5°C	Loss of metallization on the edges of each
(Resistance to	*Leaching immersion time : 30 ± 0.5 sec	electrode shall not exceed 25%.
dissolution of metallization)	Solder : SN63A	
IEC 60068-2-58		
Resistance to soldering		
heat	*Preheating temperature : 120~150℃,	No mechanical damage.
JIS C 0050-5.4	1 minute.	Electrical specification shall satisfy the
	*Solder temperature : 270±5°C	descriptions in electrical characteristics under
	*Immersion time: 10±1 sec	the operational temperature range within -40
		~ 85°C.
	Solder : Sn3Ag0.5Cu for lead-free	Loss of metallization on the edges of each
	Measurement to be made after keeping at	electrode shall not exceed 25%.
	room temperature for 24±2 hrs	
Drop Test	*Height: 75 cm	No mechanical damage.
JIS C 0044	*Test Surface : Rigid surface of concrete or	Electrical specification shall satisfy the
Customer's specification.	steel.	descriptions in electrical characteristics under
	*Times: 6 surfaces for each units; 2 times	the operational temperature range within -40
	for each side.	~ 85°C.
	ioi cacii side.	
Vibration	*Frequency: 10Hz~55Hz~10Hz(1min)	No mechanical damage.
JIS C 0040	*Total amplitude : 1.5mm	Electrical specification shall satisfy the
	*Test times : 6hrs.(Two hrs each in three	descriptions in electrical characteristics under
	mutually perpendicular directions)	the operational temperature range within -40
		~ 85°C.
Adhesive Strength	*Pressurizing force :	No remarkable damage or removel of the
of Termination	5N(≤0603); 10N(>0603)	No remarkable damage or removal of the termination.
JIS C 0051- 7.4.3	*Test time: 10±1 sec	to minute in
Bending test	The middle part of substrate shall be	No mechanical damage.
JIS C 0051- 7.4.1	pressurized by means of the pressurizing rod	-
	at a rate of about 1 mm/s per second until the	Electrical specification shall satisfy the descriptions in electrical characteristics under
	deflection becomes 1mm/s and then pressure	the operational temperature range within -40
	shall be maintained for 5±1 sec.	~ 85°C.
	Measurement to be made after keeping at	- 55 5.
	room temperature for 24±2 hours	

Approvai sileet		Trainin reciniology corporation
Temperature cycle JIS C 0025	 30±3 minutes at -40°C±3°C, 10~15 minutes at room temperature, 30±3 minutes at +85°C±3°C, 10~15 minutes at room temperature, Total 100 continuous cycles Measurement to be made after keeping at room temperature for 24±2 hrs 	No mechanical damage. Electrical specification shall satisfy the descriptions in electrical characteristics under the operational temperature range within -40 ~ 85°C.
High temperature JIS C 0021 Humidity	*Temperature: 85°C±2°C *Test duration: 1000+24/-0 hours Measurement to be made after keeping at room temperature for 24±2 hrs *Humidity: 90% to 95% R.H.	No mechanical damage. Electrical specification shall satisfy the descriptions in electrical characteristics under the operational temperature range within -40 ~ 85°C. No mechanical damage.
(steady conditions) JIS C 0022	*Temperature: 40±2°C *Time: 1000+24/-0 hrs. Measurement to be made after keeping at room temperature for 24±2 hrs % 500hrs measuring the first data then 1000hrs data	Electrical specification shall satisfy the descriptions in electrical characteristics under the operational temperature range within -40 ~ 85°C.
Low temperature JIS C 0020	*Temperature : -40°C±2°C *Test duration : 1000+24/-0 hours Measurement to be made after keeping at room temperature for 24±2 hrs	No mechanical damage. Electrical specification shall satisfy the descriptions in electrical characteristics under the operational temperature range within -40 ~ 85°C.



SOLDERING CONDITION

Typical examples of soldering processes that provide reliable joints without any damage are given in Fig 2,

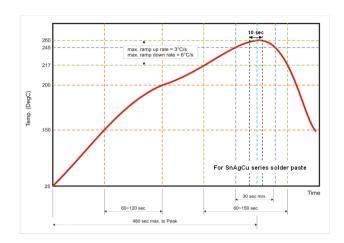


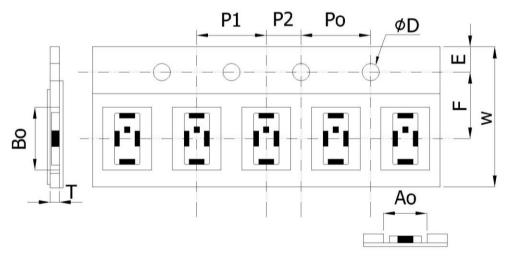
Fig 2. Infrared soldering profile

ORDERING CODE

RF	BLN	100504	0	Υ	2	Т
Walsin	Product Code	Dimension code	Unit of	Application	Specification	Packing
RF device	BLN : BALUN	Per 2 digits of	dimension	Y: 758~821MHz	Design Code	T : Reeled
		Length, Width,	0 : 0.1 mm			
		Thickness:	1 : 1.0 mm			
		e.g. :				
		100504=				
		Length 10,				
		Width 05,				
		Thickness 04				

Minimum Ordering Quantity: 4000 pcs per reel.

PACKAGING

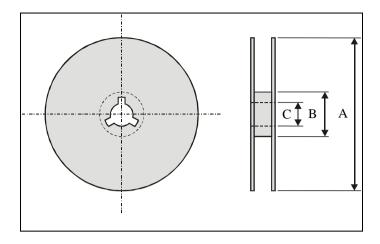


Paper Tape specifications (unit :mm)

Index	Ao	Во	ΦD	Т	W
Dimension (mm)	0.65 ± 0.10	1.15 ± 0.10	1.50 + 0.10	0.42 ± 0.10	8.0 ± 0.30
Index	Е	F	Po	P1	P2
Dimension (mm)	1.75 ± 0.10	3.50 ± 0.20	4.00 ± 0.10	2.00 ± 0.10	2.00 ± 0.10



Reel dimensions



Index	Α	В	С
Dimension (mm)	Φ178	Ф60.0	Ф13.5

Taping Quantity: 4000 pieces per 7" reel

CAUTION OF HANDLING

Limitation of Applications

Please contact us before using our products for the applications listed below which require especially high reliability for the prevention of defects, which might directly cause damage to the third party's life, body or property.

- (1) Aircraft equipment
- (2) Aerospace equipment
- (3) Undersea equipment
- (4) Medical equipment
- (5) Disaster prevention / crime prevention equipment
- (6) Traffic signal equipment
- (7) Transportation equipment (vehicles, trains, ships, etc.)
- (8) Applications of similar complexity and /or reliability requirements to the applications listed in the above.

Storage condition

- (1) Products should be used in 6 months from the day of WALSIN outgoing inspection.
- (2) Storage environment condition.
 - Products should be storage in the warehouse on the following conditions.

■ Temperature : +5 to +40°C

Humidity : 30 to 70% relative humidity

- Don't keep products in corrosive gases such as sulfur. Chlorine gas or acid or it may cause oxidization of electrode, resulting in poor solderability.
- Products should be storage on the palette for the prevention of the influence from humidity, dust and son on.
- Products should be storage in the warehouse without heat shock, vibration, direct sunlight and so on.
- Products should be storage under the airtight packaged condition.