

ON Semiconductor®

# **QSE773**Sidelooker Pin Photodiode

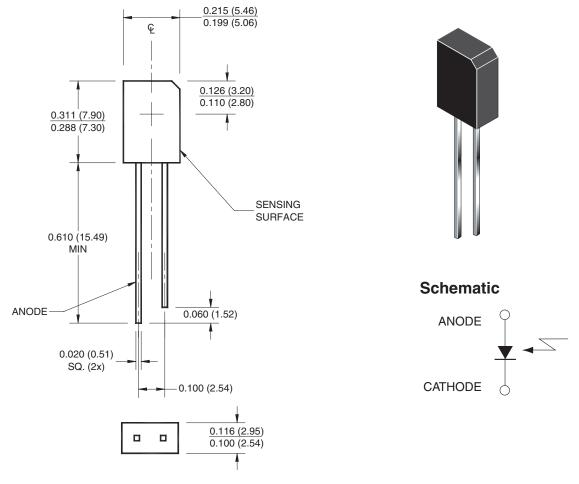
# **Features**

- Daylight filter
- Sidelooker package
- Pin photodiode
- Wide reception angle, 120°
- Chip size = 0.107 sq. inches (2.71 sq. mm)

# **Description**

The QSE773 is a plastic silicon pin photodiode in a sidelooker package.

# **Package Dimensions**



# Notes:

- 1. Dimensions for all drawings are in inches (mm).
- 2. Tolerance of ±0.010 (0.25) on all non-nominal dimensions unless otherwise specified.

# **Absolute Maximum Ratings** ( $T_A = 25^{\circ}C$ unless otherwise noted)

Stresses exceeding the absolute maximum ratings may damage the device. The device may not function or be operable above the recommended operating conditions and stressing the parts to these levels is not recommended. In addition, extended exposure to stresses above the recommended operating conditions may affect device reliability. The absolute maximum ratings are stress ratings only.

Symbol	Parameters	Value	Units
T <sub>OPR</sub>	Operating Temperature	-40 to +85	°C
T <sub>STG</sub>	Storage Temperature	-40 to +85	°C
T <sub>SOL-I</sub>	Soldering Temperature (Iron) <sup>(4)(5)(6)(7)</sup>	240 for 5 sec.	°C
T <sub>SOL-F</sub>	Soldering Temperature (Flow) <sup>(4)(5)(7)</sup>	260 for 10 sec	°C
V <sub>R</sub>	Reverse Voltage	32	V
P <sub>D</sub>	Power Dissipation <sup>(3)</sup>	150	mW

#### Notes:

- 3. Derate power dissipation linearly 2.50mW/°C above 25°C.
- 4. RMA flux is recommended.
- 5. Methanol or Isopropyl alcohols are recommended as cleaning agents.
- 6. Soldering iron tip 1/16" (1.6 mm) from housing.
- 7. As long as leads are not under any stress or spring tension.

# **Electrical Characteristics** (T<sub>A</sub> = 25°C)

Symbol	Parameter	Test Conditions	Min.	Тур.	Max.	Units
V <sub>R</sub>	Reverse Voltage	$I_R = 0.1 \text{mA}, E_e = 0 \text{mW/cm}^2$	32			V
I <sub>R(D)</sub>	Dark Reverse Current	$V_R = 10 \text{ V}, E_e = 0 \text{mW/cm}^2$			30	nA
$\lambda_{PK}$	Peak Sensitivity	V <sub>R</sub> = 5V		940		nm
Θ	Reception Angle at 1/2 Power			±60		٥
I <sub>PH</sub>	Photo Current <sup>(8)</sup>	$E_e = 1.0 \text{mW/cm}^2$ , $V_R = 5 \text{V}$	30			μΑ
I <sub>SC</sub>	Short Circuit Current <sup>(8)</sup>	$E_e = 1.0 \text{mW/cm}^2$		18		μΑ
С	Capacitance	V <sub>R</sub> = 3V		25		pF
t <sub>r</sub>	Rise Time	$V_R = 5V$ , $R_L = 1k\Omega$		50		ns
t <sub>f</sub>	Fall Time	$V_R = 5V$ , $R_L = 1k\Omega$		50		ns

# Notes:

- 8. Light source is an GaAs LED which has a peak emission wavelength of 940nm.
- 9. All measurements made under pulse conditions.

# **Typical Performance Curves**

Fig. 1 Relative Spectral Sensitivity vs. Wavelength

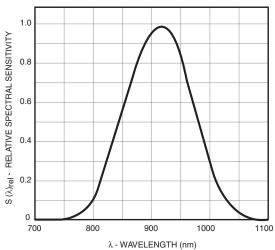


Fig. 2 Short Circuit Current vs. Irradiance

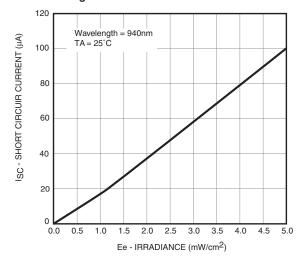


Fig. 3 Short Circuit Current vs. Temperature

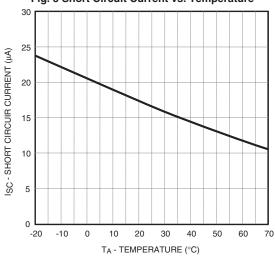


Fig. 4 Capacitance vs. Reverse Voltage

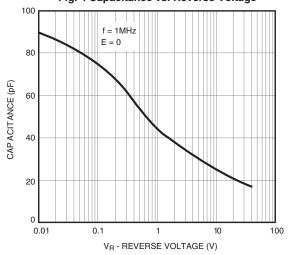


Fig. 5 Dark Current vs. Temperature

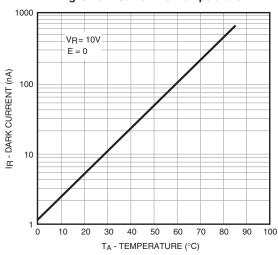
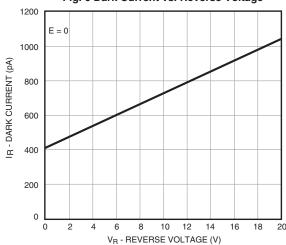


Fig. 6 Dark Current vs. Reverse Voltage



ON Semiconductor and III) are trademarks of Semiconductor Components Industries, LLC dba ON Semiconductor or its subsidiaries in the United States and/or other countries. ON Semiconductor owns the rights to a number of patents, trademarks, copyrights, trade secrets, and other intellectual property. A listing of ON Semiconductor's product/patent coverage may be accessed at <a href="www.onsemi.com/site/pdf/Patent-Marking.pdf">www.onsemi.com/site/pdf/Patent-Marking.pdf</a>. ON Semiconductor reserves the right to make changes without further notice to any products herein. ON Semiconductor makes no warranty, representation or guarantee regarding the suitability of its products for any particular purpose, nor does ON Semiconductor assume any liability arising out of the application or use of any product or circuit, and specifically disclaims any and all liability, including without limitation special, consequential or incidental damages.

Buyer is responsible for its products and applications using ON Semiconductor products, including compliance with all laws, regulations and safety requirements or standards, regardless of any support or applications information provided by ON Semiconductor. "Typical" parameters which may be provided in ON Semiconductor data sheets and/or specifications can and do vary in different applications and actual performance may vary over time. All operating parameters, including "Typicals" must be validated for each customer application by customer's technical experts. ON Semiconductor does not convey any license under its patent rights nor the rights of others. ON Semiconductor products are not designed, intended, or authorized for use as a critical component in life support systems or any FDA Class 3 medical devices or medical devices with a same or similar classification in a foreign jurisdiction or any devices intended for implantation in the human body. Should Buyer purchase or use ON Semiconductor products for any such unintended or unauthorized application, Buyer shall indemnify and hold ON Semiconductor and its officers, employees, subsidiaries, affiliates, and distributors harmless against all claims, costs, damages, and expenses, and reasonable attorney fees arising out of, directly or indirectly, any claim of personal injury or death associated with such unintended or unauthorized use, even if such claim alleges that ON Semiconductor was negligent regarding the design or manufacture of the part. ON Semiconductor is an Equal Opportunity/Affirmative Action Employer. This literature is subject to all applicable copyright laws and is not for resale in any manner.

# **PUBLICATION ORDERING INFORMATION**

#### LITERATURE FULFILLMENT:

Literature Distribution Center for ON Semiconductor 19521 E. 32nd Pkwy, Aurora, Colorado 80011 USA Phone: 303-675-2175 or 800-344-3860 Toll Free USA/Canada Fax: 303-675-2176 or 800-344-3867 Toll Free USA/Canada Email: orderlit@onsemi.com

N. American Technical Support: 800-282-9855 Toll Free USA/Canada Europe, Middle East and Africa Technical Support:

Phone: 421 33 790 2910 Japan Customer Focus Center Phone: 81-3-5817-1050

ON Semiconductor Website: www.onsemi.com

Order Literature: http://www.onsemi.com/orderlit

For additional information, please contact your local Sales Representative